

2018 Bond and TRE Town Hall Meeting Focus: New Facilities & Facility Improvements

www.friscoisd.org/bond-TRE

Asking Questions

- 1. Open a browser on any laptop, tablet or smartphone
- 2. Go to slido.com
- 3. Enter the event code **#FISD**

Facebook Live viewers can enter questions directly into Facebook or use slido.com



Two propositions : **One** long-range plan all based on our mission to **know every student by name and need.**



New Construction



Student Opportunity



Future-Ready Learning

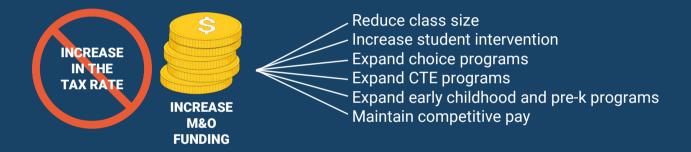






Proposition A: Tax Ratification Election

The TRE would raise the M&O tax rate by 13 cents. A Board approved resolution passed on August 20 would reduce the debt portion of the tax rate to offset the increase, resulting in a final tax rate of \$1.44.



2017/2018 TAX RATE

M&O	I&S	TOTAL	\$
\$1.04	\$0.42	\$1.46	
2018/2019 PROPOSED			
M&O	I&S	total	\$0.02
\$1.17	\$0.27	\$1.44	REDUCTIO

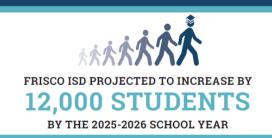
Proposition B: Bond Election

Frisco ISD has proposed a bond for the November ballot for the future sale of district bonds.



NEW SCHOOLS RENOVATIOS SECURITY CAREER & TECHNICAL EDUCATION TECHNOLOGY FINE ARTS ATHLETICS TRANSPORTATION

Project details and a list of projects by campus can be found online @ www.friscoisd.org/bond-TRE



Ballot Language

TRE Ballot (Proposition A)

____ FOR

AGAINST

Approving the ad valorem tax rate of \$1.57 per \$100 valuation in Frisco Independent School District for the current year, a rate that is \$0.13 higher per \$100 valuation than the school district rollback tax rate, for the purpose of generating additional revenue for district maintenance and operations resulting in a final tax rate of \$1.44 per \$100 valuation and a decrease of the overall tax rate by \$0.02.

Bond Ballot (Proposition B)

__ FOR __ AGAINST The issuance of \$691,000,000 of bonds by Frisco Independent School District for the construction, renovation, acquisition and equipment of school buildings in the district, including the purchase of new school buses and the purchase of the necessary sites for school buildings and levying the tax in payment thereof, including the costs of any credit agreements executed in connection with the bonds.

Learn More about the Bond & TRE

- Community Involvement
- Proposed Bond Projects
- Bond Timeline
- Tax Ratification Election
- Ballot Language
- Voting Information
- Frequently Asked Questions
- Resources
- Town Hall Meeting Dates



EARLY VOTING OCTOBER 22 – NOVEMBER 2

www.friscoisd.org/bond-TRE

slido.com #FISD



New Construction

slido.com #FISD

Demographics

Median Age 36.1 D-FW Metro: 34.8

Median Household Income \$114,454 D-FW Metro: \$63,812



Average Home Value \$406,046 DFW Metro: \$299,731

Economically Disadvantaged 10.49% State of Texas: 58.95%

Annual Enrollment Growth 3%-5% D-FW Metro: 34.8

School Age Population 25% D-FW Metro: 19%

Source: PASA Demographics September 2017

Student Opportunities Model

- Multiple academic & extracurricular opportunities
- Student safety and mental health needs
- Consistent opportunities in educational experience across district
- Small campuses and graduating classes compared to similarly-sized districts
- The model for "name and need"

slido.com #FISD

Enrollment Growth



Projected Enrollment at Build-Out: 81,000-84,000

Source: PASA Demographic Projections as of September 2017

Historical EnrollmentProjected Enrollment

Enrollment Trends: 2013 through 2018 Highest Growth Districts over 5 Years

5 Year Growth						5 Year Growth	
Rank	District Name	# Students	% Growth	Rank	District Name	# Students	% Growth
1	FRISCO ISD	15,743	36.86%	11	FORT BEND ISD	5,684	8.17%
2	KATY ISD	12,960	20.07%	12	NORTHWEST ISD	5,330	29.93%
3	HOUSTON ISD	10,821	5.32%	13	HUMBLE ISD	5,296	14.28%
4	CONROE ISD	7,646	14.18%	14	LEANDER ISD	4,647	13.52%
5	PROSPER ISD	6,628	120.40%	15	COMAL ISD	4,412	23.60%
6	NORTHSIDE ISD	6,541	6.53%	16	TOMBALL ISD	4,161	35.35%
7	CYPRESS-FAIRBANKS ISD	6,388	5.81%	17	DENTON ISD	3,645	14.14%
8	KLEIN ISD	6,023	12.80%	18	NEW CANEY ISD	3,495	30.26%
9	LAMAR CISD	6,011	23.00%	19	ROUND ROCK ISD	3,337	7.29%
10	ALVIN ISD	5,966	31.59%	20	HAYS CISD	3,294	19.88%

School Capacity

Design
Capacity




TRADITIONAL

Functional Capacity



TRADITIONAL



TRADITIONAL

ROOM 2



FLEXIBLE

ROOM 3



TRADITIONAL

ROOM 3



COLLABORATIVE

High School Capacities

2018 High School Capacities



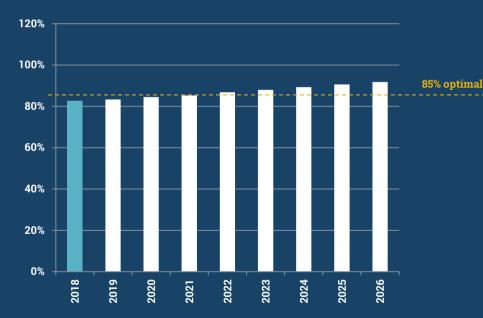


Current capacities as of 9/11/18

Source: PASA Demographic Projections as of September 2017

Other School Capacities

Current & Projected Elementary School Capacities



Current & Projected Average Middle School Capacities



Current capacities as of 9/11/18 Projected future capacities source: PASA Demographic Projections as of September 2017

Proposed New Schools

Individual Project(s)	Bond Cost	Estimated M&O Impact*
Construct High School #12	\$122,500,000	\$9,375,000
Construct Middle School #18	\$43,000,000	\$3,930,000
Construct Middle School #19	\$45,000,000	\$3,930,000
Construct Elementary School #45	\$28,000,000	\$2,890,000
Purchase land for future school sites	\$22,000,000	-



New Construction



*Basic operating costs for new schools (staffing, utilities, and supplies) is anticipated to be offset by formula funding once enrollment in those schools reaches capacity.



Facility Maintenance, Refresh & Renewal

Building History

1986 1987 1988 1989 1990 1991 1992 1993 1994 1995 1996 1997 1998 1999 2000 2001 2002 2003 2004 2005 2006 2007 2008 2009 2010 2011 2012 2013 2014 2015 2016 2017 2018 Isbell ES Purefov ES Rogers ES Anderson ES Liscano FS 1995 **Curtsinger ES** 1999 Griffin MS Sonntag ES Talley ES Christie ES 1996 Frisco HS Cobb MS Lawler MS Ashlev ES Staley MS Clark MS 2000 Hunt MS Memorial HS Bledsoe ES Shawnee Trail ES Maus MS Smith FS 1997 Pink ES Lone Star HS 2001 Borchardt FS Roach MS Comstock ES **Fisher FS** Corbell ES Nichols ES Ogle ES 2002 Gunstream ES Phillips ES 19 schools will be 25 years old Taylor ES Vandeventer MS Sparks ES Sem ES within 10 years Hosp ES Spears ES Fowler MS McSpedden ES Wakeland HS **Pioneer Heritage MS** Newman ES Carroll ES Wester MS Scott FS Mooneyham ES **Boals ES** Independence HS 2003 Robertson ES 6 schools may receive 25 year Norris ES **Riddle FS** Liberty HS Pearson MS renovations during this proposed **Centennial HS** Filiot FS Trent MS Tadlock ES bond program Reedv HS Scoggins MS Miller ES Stafford MS Vaughn ES

CTE Center

Heritage HS

Allen ES

Nelson MS

Lebanon Trail HS

Facility Refresh & Renewal

Individual Project(s)	Bond Cost	Estimated M&O Impact	# Buildings Impacted
Update and/or replace furniture and equipment in older campuses	\$38,000,000	-	47
Renovate 25 year old campuses	\$29,000,000	-	6



Facility Maintenance, Refresh & Renewal



nal ecurity Student Opportunity



Recruitment & Retention

Maintenance Cycles





PLUMBING SYSTEMS 30 year planning cycle



LIFE SAFETY SYSTEMS 30 year planning cycle



BUILDING SHELL 30 year planning cycle

LANDSCAPING Refresh Program

Proposed Maintenance Projects

Project Type	# Buildings Impacted	Examples
Appliances	4	Washers/Dryers
Athletic fields/tracks/courts maintenance	22	Artificial turf, track, tennis court
Mechanical system repair/replacement	44	Chillers, boilers, HVAC controls, fire suppression, pipes
Building & site repair	27	Roofs, grounds, windows
Concrete	N/A	District-wide repair
Irrigation controls	N/A	District-wide repair
PA systems	55	Replacement of equipment
Playground equipment	14	Replacement of equipment
Paint	70	Full campus or common areas only
Flooring	47	Carpet, Vinyl Composition Tile (VCT)
Maintenance equipment	N/A	Vehicles, reel mowers

Life Cycle & Preventative Maintenance

Individual Project(s)	Bond Cost	Estimated M&O Impact	# Buildings Impacted
Maintain regular preventative maintenance, repair and replacement cycles for buildings	\$110,000,000	\$1,500,000	73
Retrofit campuses with LED lighting	\$20,000,000	-	62



Befresh & Benewal

Additional Safety & Security



THANK YOU

www.friscoisd.org/bond-TRE

469.633.6000 bondandtre@friscoisd.org

twitter.com/friscoisd facebook.com/friscoisd youtube.com/friscoschools instagram.com/friscoschools